

High Rate Range VRLA



SEALED VRLA MONOBLOC **AGM BATTERIES**

HR-12135

VALVE REGULATED LEAD ACID BATTERY

12V 485WATTS/CELL @ 15MIN to 1.67 VPC

12V 135AH @ 10 HR to 1.80VPC 12V 153AH @ 20 HR to 1.75VPC

> FOR APPLICATION: **UPS SWITCHGEAR** INDUSTRIAL DC POWER

One-way relief valve, Explosion Resistant.

Patented long life alloy having the lowest calcium levels industry-minimizing grid growth, reducing gassing, and extending battery life.











Innovative Features

12 years design life in float applications @ 25°C(77°F).

UL Recognized component.

Valve regulated lead acid battery (VRLA).

High-Compression Absorbed Glass Mat technology (AGM) for greater than 99% recombination efficiency.

Proprietary Fixed Orifice Plate Pasting technology applying active materials on both sides of the grid for consistent cell-to-cell performance, higher capacity and uniform grid protection.

Operates at a low internal pressure.

Heavy duty threaded copper alloy terminals for ease of assembly, reduced maintenance and increased safety.

Advanced lead tin calcium alloy, reduces grid corrosion and promotes long battery life.

Over-sized, through the partition inter-cell welds provide low resistance connections, with minimal power loss.

Flame arresting, low pressure safety release venting system for individual cells, recognized per U.L. 924.

Horizontal or vertical operation.

Multicell design for ease of installation and maintenance.

Standard: Reinforced ABS (UL 94HB) container and cover Optional: Flame-retardant reinforced ABS case and cover compliant with U.L.94 V-0 with an Oxygen Limiting Index of greater than 28%.

12 VOLTS - 485WATTS @ 15 MIN RATE Constant Power Discharging Ratings - Watts Per Cell @ 25°C (77°F) **End Point** 10min 15min 20min 30min 40min 45min 50min 60min 90min 5min Volts/Cell 410 485 316 256 198

For UPS / Switchgear / Industrial DC Power













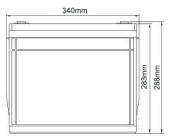




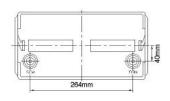


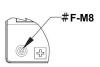
High Rate Range VRLA

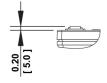












Length: 340mm Width: 173mm Height: 288mm

Electrical Specifications									
Cells Per Unit	Unit Voltage Per Unit Weight		Electrolyte	Maximum Discharge Current	Short Circuit Current	Ohms Imped 60 Hz(Ω)			
6	12.84	90.2lbs 41.0kg	SG = 1.300	857Amps	4600 Amps	0.0027			

Capacity	485Watts per all at the 15 minute rate to 1.67 volts per cell at 25°C (77°F). 135Ah @ 10 hr. rate to 1.80 volts per cell @ 25°C (77°F). 153Ah @ 20 hr. rate to 1.75 volts per cell @ 25°C (77°F).					
Applicable Operating Temperature Range	-40°F (-40°C) to +158°F (70°C).					
Ideal Operating Temperature Range	68°F (+20°C) to +82.4°F (28°C).					
Floating Charging Voltage	13.5 to 13.8 VDC/unit Average at 25°C (77°F).					
Recommended Maximum Charging Current Limit	C/5 amperes (30.6 amperes @ 100% depth of discharge) @ 20 hr. rate to 1.75VPC.					
Equalization and Cycle Service Charging Voltage	14.4 to 14.8 VDC/unit Average at 25°C (77°F).					
Maximum AC Ripple (Charger)	0.5% RMS or 1.5% P-P of float charge voltage recommended for best results. Maximum voltage allowed = 1.4% RMS (4% P-P). Maximum current allowed = 7.66 amperes RMS (C/20) to 1.75VPC.					
Self Discharge	EverExceed High Rate Range batteries may be stored for up to 12 months at 25°C (77°F) and then a freshening charge is required. For higher temperatures the time interval will be shorter.					
Accessories	Inter unit connectors racks and cabinet systems are available.					
Terminal: Inserted	Threaded copper alloy insert terminal					
Terminal Hardware Initial Torque: Inserted Terminal	11 N-m					

Constant Power Discharging Ratings - Watts Per Cell @ 25°C (77°F)										
End Point Volts/Cell	5min	10min	15min	20min	30min	40min	45min	50min	60min	90min
1.75	685	516	440	383	300	246	225	212	191	141
1.70	725	543	470	400	308	251	233	218	195	143
1.67	750	578	485	410	316	256	238	223	198	144

Constant Current Discharging Ratings - Ampere Per Cell @ 25°C (77°F)										
End Point Volts/Cell	1hr	2hr	3hr	5hr	8hr	10hr	12hr	20hr	24hr	72hr
1.85	84.3	48.1	34.9	23	15.4	12.9	11.1	7.15	6.00	2.10
1.80	92.2	52.1	37.0	24.3	16.3	13.5	11.6	7.49	6.28	2.17
1.75	94.2	53.3	38.3	24.7	16.9	14.0	11.9	7.66	6.42	2.20

Note: Batteries to be mounted with 0.39 in (1.00 cm) spacing minimum and free air ventilation. Specifications subject to change without notification.

















